

Place Self Pick bets for Ordinary, 4D Roll, System Entry and iBet for draws conducted on Wednesday, Saturday or Sunday.

The minimum stake is \$1.

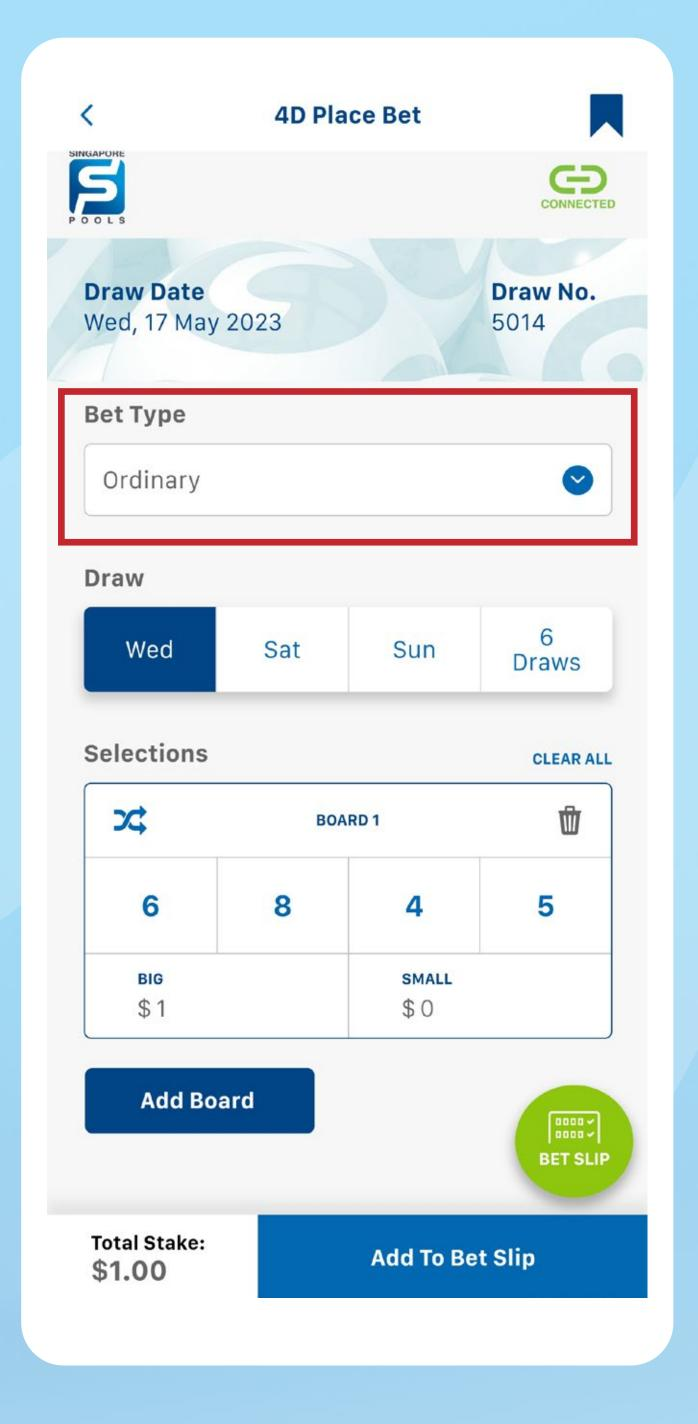
1. At the homepage, select 4D from the product selection.

If you notice that you or somebody you know may be gambling excessively, call the National Problem Gambling Helpline today at 1800-6-668-668. 9 CONNECTED Mark **lottery numbers** on your phone With eBetslip, you can do away with FIND OUT MORE SWEEP 40 OTOT RESULTS RESULTS RESULTS BUY BUY **MOTOR FOOTBALL RACING EVENTS EVENTS** BUY BUY

2. Select your **BET TYPE** from the dropdown list.

You can choose between Ordinary, System Entry, iBet and 4D Roll.

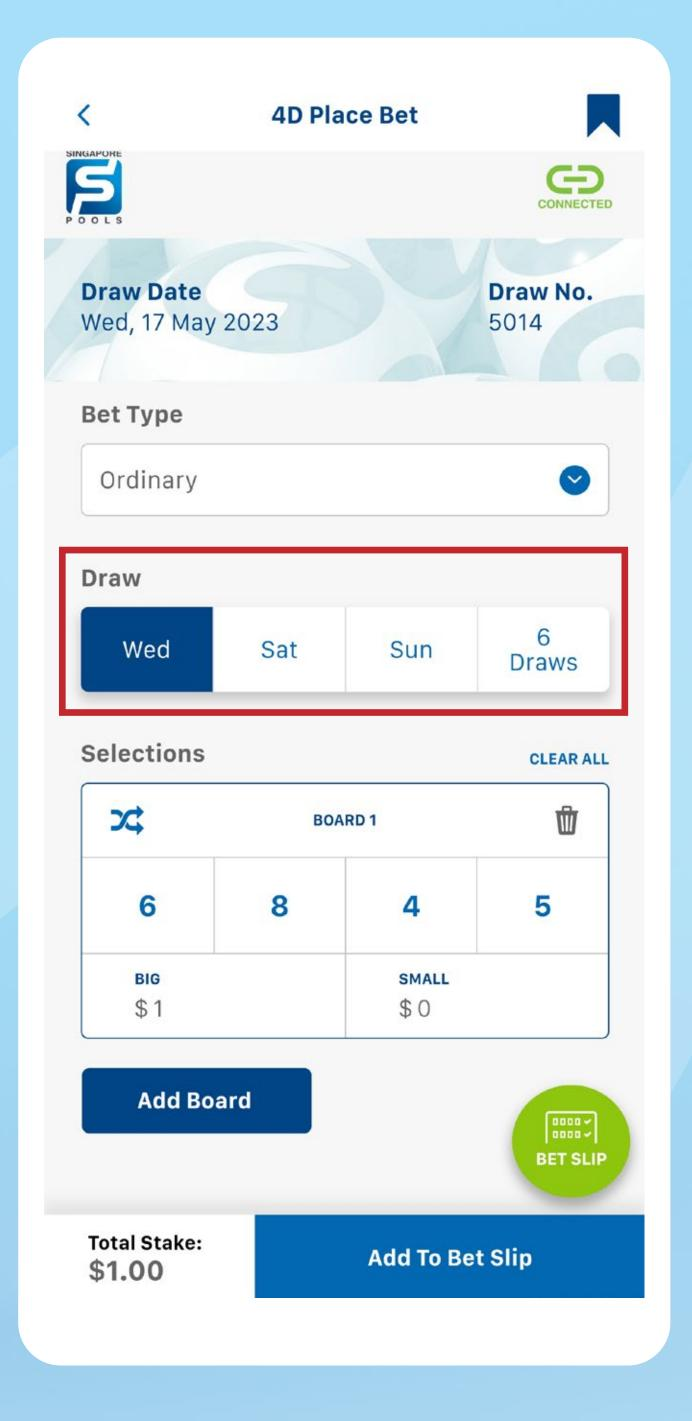
You can only enter boards of the same bet type on one page.



3. Select the DRAW DAYS you are placing your bets for.

You can choose to place bets for a single draw, two non-consecutive draws, all three Wednesday, Saturday and Sunday draws or six consecutive draws (including the current draw).

For 4D Roll, you can only place bets for a single draw.

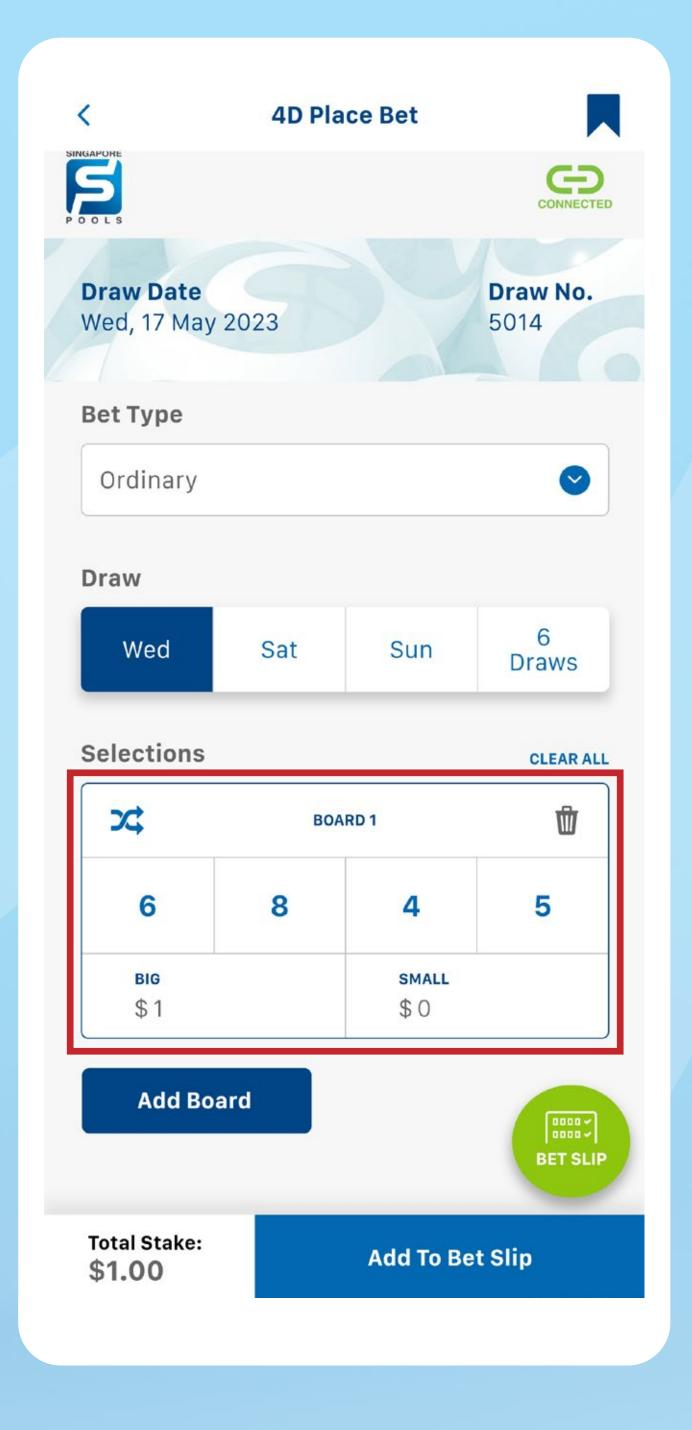


4. Enter the **NUMBERS** you wish to place bets on, and enter your **BIG** and/or **SMALL** stake.

You can choose to use the random number generator icon on the left of each board to generate random numbers.

For Ordinary, System Entry and iBet, enter four digits.

For 4D Roll, enter three digits and one 'R'.

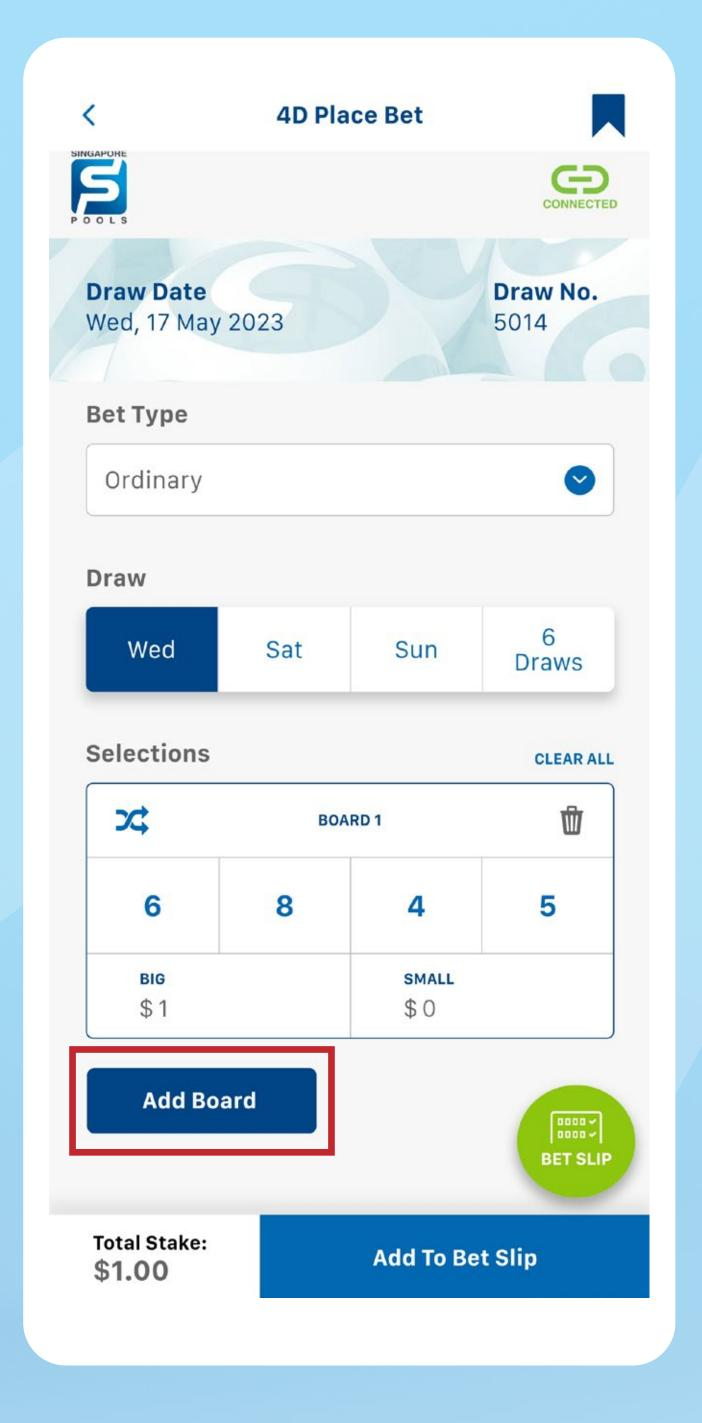


5. Repeat steps to ADD BOARDS of the same bet type.

You can add a maximum of 10 boards each time.

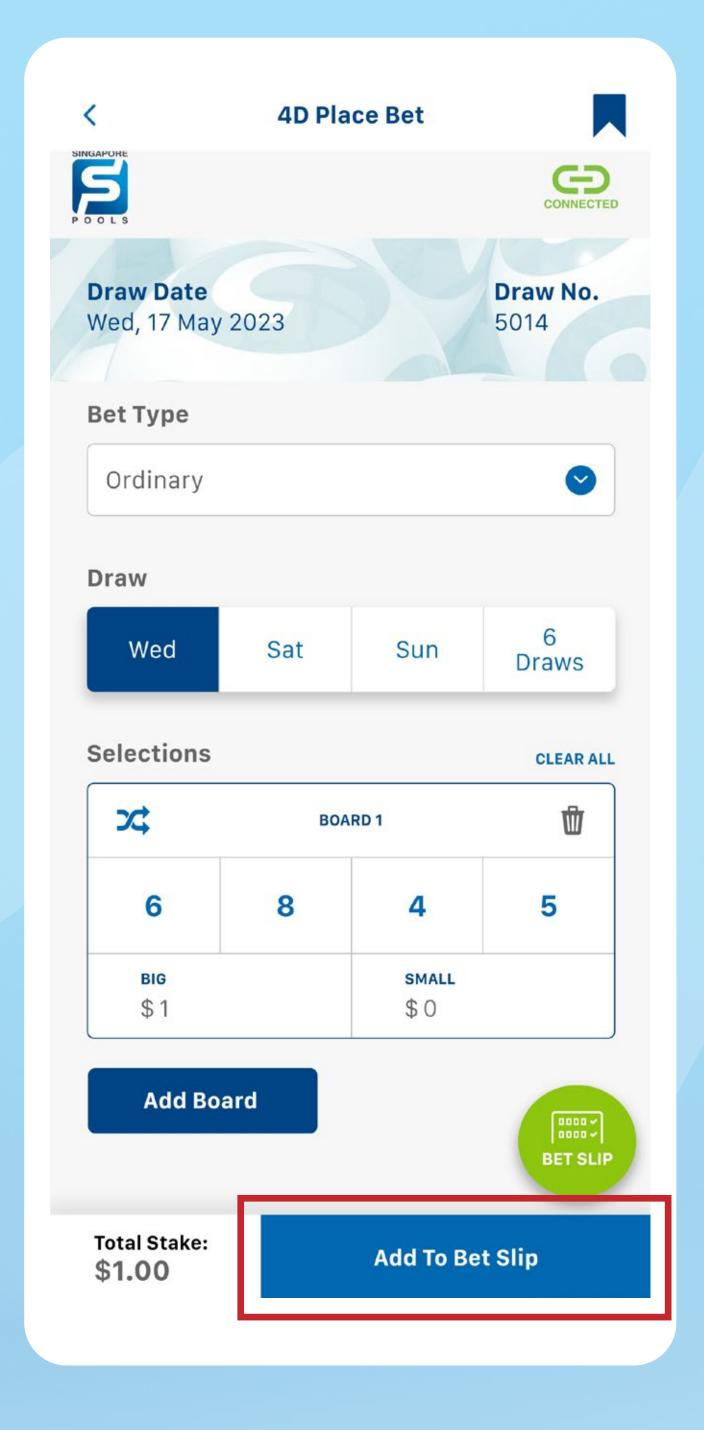
You can edit the selection entered into the boards by selecting and re-entering the numbers.

You can also select the delete icon on the right of each board to remove the selected board or **CLEAR ALL** at the top right corner of the selections box to remove all selections.

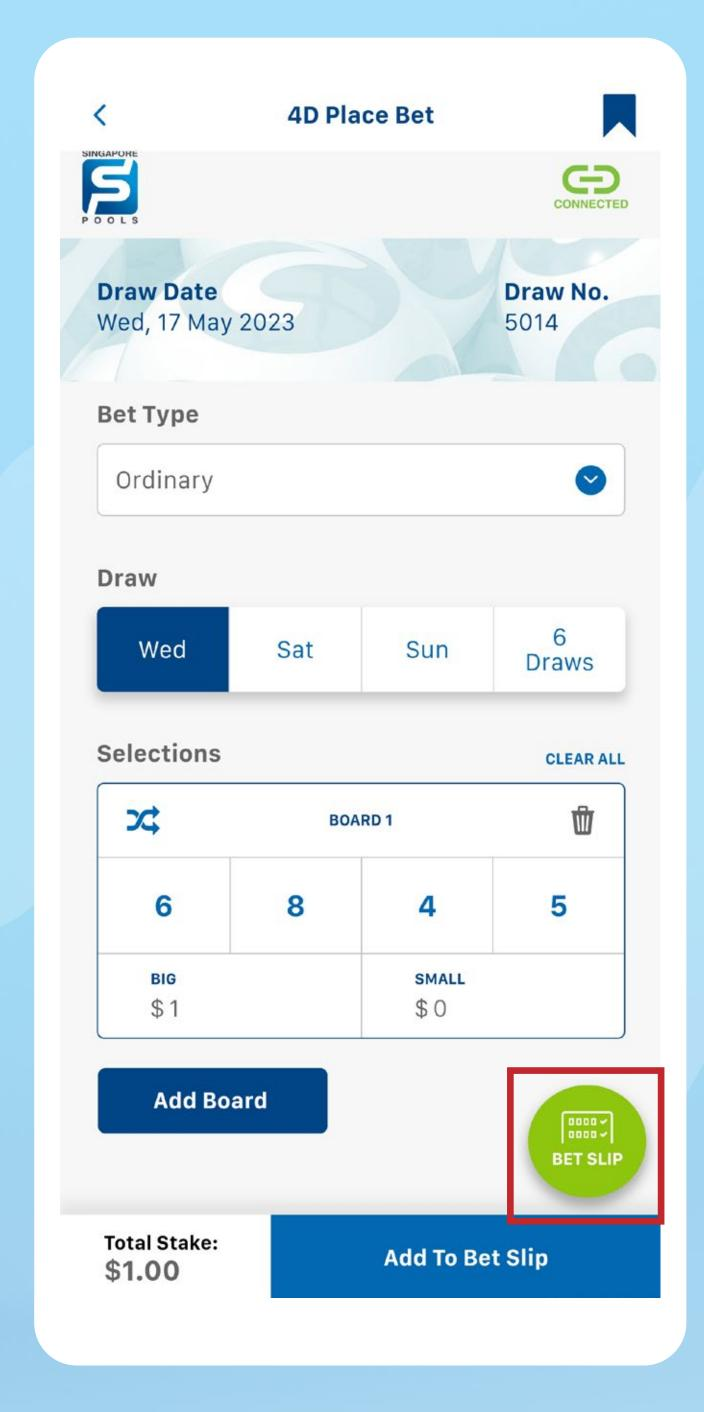


6. Select ADD TO BET SLIP to add bets to your bet slip.

Bets have not been placed at this point.



7. Select BET SLIP to view and place your bets.



Check Out



Check out at Singapore Pools Outlets – Physical Ticket

1. Select Physical Ticket



3. A QR code will appear. Scan the QR code at a sales counter to place your bet.

Note: If the bottom of the QR code says 1 of 2, that means you have 2 QR codes. You need to scan both QR codes in order to place all the bets that you have formulated.

- 4. You will receive a ticket after placing your bet at the outlet.
- 5. Check that the ticket reflects your bet accurately. Please safeguard your ticket. We only accept valid tickets as proof of winning.

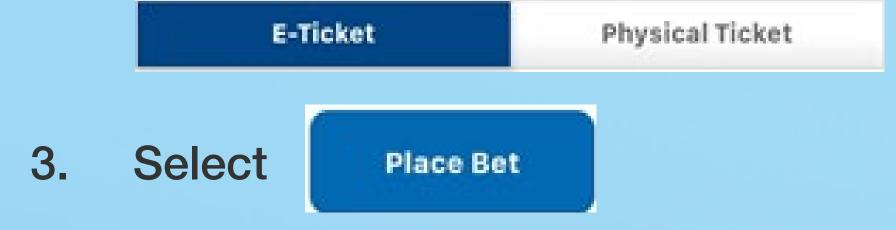
Check out at selected E-Ticket Enabled Outlets — E-Ticket

1. At selected E-Ticket enabled outlets, you will see the "CONNECTED" top of the app.



icon at the

2. Select E-Ticket



- 4. Please check your bets before you **CONFIRM** the bet placement. There is **strictly no cancellation** for E-Tickets.
- 5. After confirmation, funds will be deducted from your DBS PayLah! Wallet.

Check out at selected E-Ticket Enabled Outlets — E-Ticket

6. You will receive an E-Ticket after placing your bet. Please go to User > E-Ticket to view your E-Tickets.

Prerequisites for placing an E-Ticket bet:

- a) You must have the DBS PayLah! app installed in your mobile phone.
- b) You must have created a profile in the eBetslip app.
- c) You must have set up DBS PayLah! Express Checkout via the eBetslip app.



singaporepools.com

PLAY RESPONSIBLY

Stay Legal. | National Problem Gambling Bet With Care. | Helpline: 1800-6-668-668